

Goodbody Asset Management

Goodbody Dividend Income 3 Fund - GDI 3

- Fastenal and Prudential top performing holdings
- Put option protection acted as a drag this month

Via New Ireland

Risk rating 1 2 3 4 5 6 7

Fund performance

The Fund gained 0.1% in September. The positive performance of the Fund's dividend equity and property holdings were broadly offset by negative returns elsewhere in the portfolio, most notably within the Fund's put option protection. From an equity perspective, top performers in the month were US industrial Fastenal (+8%) and UK listed insurance group Prudential (+10%). The Fund's put option protection acted as a drag on performance given the strong prevailing equity market backdrop while the rising yield environment also led to modestly negative returns in the Fund's bond holdings.

For Financial Advisors Only

The Goodbody Dividend Income 3 Fund is a risk managed multi-asset fund which invests in high quality dividend paying stocks as well as income generating Bonds, REITS, Alternatives and Cash. The fund is targeting a return of cash +3% p.a. over a rolling five year period.

Value of €10,000 invested



	1 MTH	3 MTH	YTD	1 YR	Since inception
Goodbody Dividend Income 3 (Series 6 R)	0.1%	2.6%	11.3%	7.7%	17.5%
Benchmark (3 month Euribor +3%)	0.2%	0.6%	2.0%	2.7%	9.9%

Source: New Ireland, Bloomberg

Key information

Fund launch date	3 March 2016
Base currency	€
Pricing/Dealing	Daily
Month end unit price (€)	1.12
*Bond duration (years)	6.3

Why consider the Goodbody Dividend Income 3 Fund?

1. Multi-asset with target returns

The Fund invests in high quality dividend paying equities which act as the engine of real returns for investors. Other assets, such as cash, fixed income and exchange traded funds are used to provide diversification and reduce volatility.

2. Active asset allocation

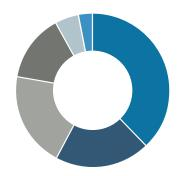
The Investment Team employs an asset allocation framework to tactically adjust exposure to equities throughout the investment cycle.

3. Risk management strategy

This strategy helps to reduce volatility and smooth the returns journey for investors.

Warning: Past performance is not a reliable guide to future performance.

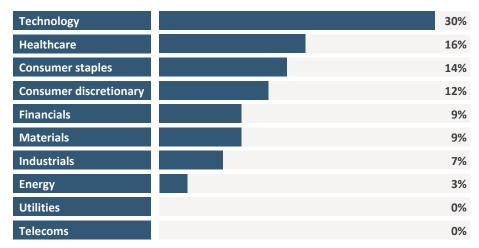
Asset Split as at 30 September 2019



Equity	38%
Cash	20%
Government Bonds*	20%
Corporate Bonds*	14%
Gold	5%
Property	3%
Source: Goodbody	

Performance is shown gross of taxation and gross of fund management fees.

Equity sector split as at 30 September 2019



Source: Goodbody

Market commentary

September was a strong month for global equity markets - the MSCI World Index, measured in euros, gained 3.2%. European equities outperformed their US counterparts during the month, buoyed by the sharp rotation towards Value-oriented sectors. For example, the best performing sectors in September were Financials and Energy. An uptick in bond yields and increased oil price volatility acted as tailwinds behind the respective moves in Financials and Energy companies. For the third quarter and year-todate, global equities gained 5.0% and 23.3% respectively. Central bank meetings, global trade, and a weakening trend in macroeconomic data continued to dominate headlines throughout the month. On the central bank front, the Federal Reserve lowered interest rates at its September meeting, as widely expected. The ECB also lowered its deposit rate and announced an open-ended bond purchasing program to the tune of €20bn per month. A weakening trend in global macroeconomic data, specifically within the manufacturing sector, continues to be evident. The ISM PMI, the most widely watched gauge of US manufacturing activity, dipped into contractionary territory for the first time since 2016, while German manufacturing activity touched its lowest level since the financial crisis.

Warning: Dividend Income is not guaranteed and may rise or fall in value.

Warning: The value of your investment may go down as well as up.

Warning: This fund may be affected by changes in currency exchange rates.

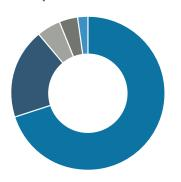
Warning: If you invest in this fund you may lose some or all of the money you invest.

Top 10 equity holdings as at 30 September 2019

3.7%
3.4%
3.4%
3.4%
3.3%
3.3%
3.3%
3.2%
3.2%
3.2%

Source: Goodbody

Geographic equity mix as at 30 September 2019



North America	70%
Europe (ex. UK)	19%
UK	5%
Asia Pacific (ex. Japan)	4%
Japan	2%

Source: Goodbody

The Fund is a unit linked fund of the life company. The value of your life assurance policy is linked to the performance of the Fund. Please contact your financial adviser or New Ireland to make additional premiums. Please refer to your policy documentation for information on fees, charges and risks that apply to your investment.

This publication has been approved by Goodbody Stockbrokers UC. The information has been taken from sources we believe to be reliable, we do not guarantee their accuracy or completeness and any such information may be incomplete or condensed. All opinions and estimates constitute best judgement at the time of publication and are subject to change without notice. The information, tools and material presented in this document are provided to you for information purposes only and are not to be used or considered as an offer or the solicitation of an offer to sell or to buy or subscribe for securities.

This document is not to be relied upon in substitution for the exercise of independent judgement. Nothing in this publication constitutes investment, legal, accounting or tax advice, or a representation that any investment or strategy is suitable or appropriate to your individual circumstances, or otherwise constitutes a personal recommendation to you.

Registered Office: Ballsbridge Park, Ballsbridge Dublin 4, Ireland. T: +353 1 667 0400. Registered in Ireland No. 54223.

Goodbody Stockbrokers UC, trading as Goodbody, is regulated by the Central Bank of Ireland. In the UK, Goodbody is also subject to regulation by the Financial Conduct Authority. Goodbody is a member of Euronext Dublin and the London Stock Exchange. Goodbody is a member of the FEXCO group of companies. 000799_1019



